

Learner Handbook

Property Representative Course



LEARNER HANDBOOK

Please take the time to read this handbook carefully as it contains information you may need from time to time during your studies with REIT. The REIT will be responsible for the training and assessment.

If you have any questions regarding any of the information contained in this document, please contact:

Training Administrator: James Jackson

Email: james.jackson@reit.com.au

Office Address: 33 Melville Street

HOBART TAS 7000

Postal Address: GPO Box 868

HOBART TAS 7000

Phone: (03) 6223 4769

Fax: (03) 6223 7748



TABLE OF CONTENTSLearner Handbook.2Introduction.4What Is the REIT?.4What is the Property Representatives Course.5Language, Literacy and Numeracy (IIn).5How will you complete your training?.5How will you be assessed?.6Assignment process.6Where to go for help?.9Progress.9Course Cost & Refunds?.10How to enrol?.10who will be delivering and assessing the training?.10REIT Closing Statement.11



INTRODUCTION

Welcome to The Real Estate Institute of Tasmania. This handbook contains important information about us, our approach to training, our responsibilities to our learners, your responsibilities as a learner and the procedures you should follow throughout your training experience.

This handbook should be read in conjunction with the following documents, which are available on the REIT website https://reit.com.au/Training/Student-Information-Policies, or alternatively contact us and we will send you a copy.

- Fees and Refunds Policy
- Client Service Standards
- Code of Practice (Training)
- Privacy Policy

WHAT IS THE REIT?

The Real Estate Institute of Tasmania is the Industry Body for the Real Estate Industry in Tasmania and is a Registered Training Organisation delivering relevant training for the Industry.

The training delivered by the REIT includes

- Certificate IV in Real Estate Practice CPP41419
- Diploma of Property Services (Agency Management) CPP51122
- Property Representatives Course the entry level training for persons commencing in the industry
- Continuing professional development (CPD) in response to industry requirements.

We provide training to existing members of the Real Estate industry and to people looking to take their first steps into the industry.

REIT (The Real Estate Institute of Tasmania) is a Registered Training Organisation (RTO), with the national provider code of 0412. No third-party arrangements exist, meaning all enrolments are directly with REIT, and no other RTO's are contracted to provide training on REIT's behalf.

The REIT adheres to all relevant State and Federal legislation.

The REIT does not offer VET-Fee Help and does not offer courses of study to students on overseas study visas for the purposes of visa applications.

For further details on our registration, you can find us on the National Register website www.training.gov.au.



WHAT IS THE PROPERTY REPRESENTATIVES COURSE

To be a Property Representative in Tasmania requires registration with the Property Agents Board. To obtain your licence to work in real estate you are required to pass an exam with the Property Agents Board. The Property Representatives Course provides the underpinning knowledge to sit this exam.

Please see the REIT website for course information https://reit.com.au/Training/Property-Representatives-Course-First-step-to-the-industry

LANGUAGE, LITERACY AND NUMERACY (LLN)

A language literacy and numeracy (LLN) quiz are available to learners if they wish to complete the quiz prior to enrolment. Learners are to request access to the quiz by contact the Training Department.

HOW WILL YOU COMPLETE YOUR TRAINING?

All course resources are accessed in the learner's REIT Training Hub account, that include:

- Manual
- Support materials, including forms and agreements, videos, and handouts
- Assessments

Property Representative Zoom Training Sessions

Learners have the option to enrol into the Property Representative Zoom Training Course, it is an interactive live training session. Sessions are scheduled over a 2-week period.

Online (eLearning)

Learners have the option to complete the course online via the REIT Training Hub, this option is entirely self-paced.



HOW WILL YOU BE ASSESSED?

As you complete each unit an optional assignment is offered to learners to complete to establish understanding of the unit.

Learners are considered competent when they have demonstrated an understanding of the course content.

Learners experience difficulties are advised to notify the trainer for zoom session and to contact the Training Department for online units.

Assessment

The assessment is presented in editable word documents, and learners submit the assessment component via the learning portal. Feedback is given on each submission.

Learners who fail to demonstrate satisfactory completion on initial submission will be required to resubmit their assessment after feedback provided by an assessor. Learners have 2 submission attempts before intervention occurs which may result in reasonable adjustment, that may include referral to a learning support trainer.

ASSIGNMENT PROCESS

HOW DO I ACCESS AND SUBMIT ASSIGNMENTS?

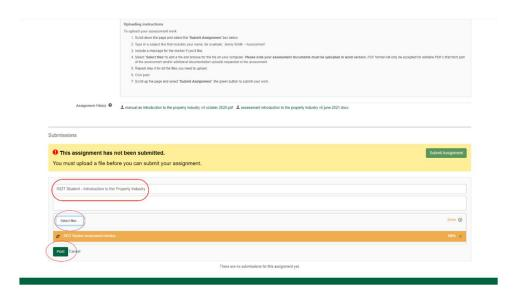
Step 1

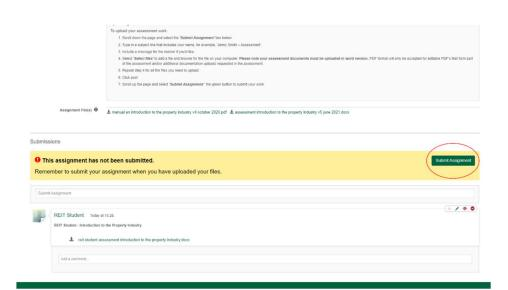
- Login to the REIT website
- Click on the training hub tab
- > Select the cluster
- Click "launch" button for assignment section

Step 2

- Scroll down to submissions
- > Type in a subject line that includes your name, for example, 'Jenny Smith Assessment' Please note you must include a subject line for your post to be accepted and for your files to upload successfully.
- Select files upload assignments and documentation. Please note they must be in word version and with your signature inserted into the document not typed
- Click post
- Scroll to the top of the screen and click submit assignment
- Process complete







I'VE RECEIVED AN EMAIL THAT MY ASSIGNMENT NEEDS TO BE RESUBMITTED, HOW DO I ACCESS THE ASSESSORS FEEDBACK?

Step 1

- > Login to the REIT website
- Click on the training hub tab

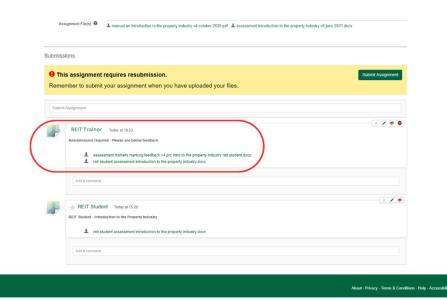
Step 2

- > Click on the cluster icon that includes the cluster to be resubmitted
- Click "launch" button for assignment section
- You will see the status has changed to resubmission required
- Scroll down, download the feedback and marked up assignment that the assessor has loaded into the system

Step 3



- Update the assignment as per the assessors feedback
- Reload the updated assignment by following the above submit assignment instructions



I'VE RECEIVED AN EMAIL NOTIFYING ME THAT MY ASSIGNMENT HAS BEEN MARKED AS PASS, HOW DO I ACCESS THE ASSESSORS FEEDBACK?

Step 1

- > Login to the REIT website
- > Click on the training hub tab

Step 2

- Click on the relevant icon that includes the cluster marked pass
- Click "launch" button for assignment section
- > You will see the status has changed to pass
- Scroll down, download the files under learner feedback files to view the marked up assignments that the assessor has loaded into the system
- > The unit/cluster is complete



o PMI replete the Assessment: The manual (attached below), likely the assessment and any required documentation associated with the unit. You must answer each question in the assessment activities and show that you have understood the information that you be understood the information that you be you have completed all the reading and completed and of the assessment tasks, upload the assessment and any associated documentation to your learner portal (see uploading instructions below). Please note ALL section will review you submission and redection with the provided for your work to be indicated to an REIT assessor.
The manual (distached below). Joint the assessment and any required documentation associated with the unit. You must answer each question in the assessment activities and show that you have understood the information that you to you have concluded all the reading and completed all of the assessment table, soloed the assessment and any associated documentation to your learner portal (see uploading instructions below) Please note ALL imment table and windbooks must be completed and uploaded by you won't to be allocated to an RETF assessor.
plete the assessment and any required documentation associated with the unit. You must answer each question in the assessment activities and show that you have understood the information that you I you have completed all the reading and completed all of the assessment tasks, upload the assessment and any associated documentation to your learner portal (see uploading instructions below) Please note ALL imment fasts are winthooks must be completed and uploaded for your wint to be allocated to an REIT assessor.
y you have completed all the reading and completed all of the assessment tasks, spload the assessment and any associated documentation to your learner portal (see uploading instructions below) Please note ALI assessment tasks and workbooks must be completed and uploaded for your work to be allocated to an REIT assessor.
sment tasks and workbooks must be completed and uploaded for your work to be allocated to an REIT assessor.
sessor will review your submission and feedback will be provided to confirm your understanding of the learning materials.
instructions
our assessment work:
I down the page and select the "Submit Assignment" box below.
in a subject line that includes your name, for example, 'Jenny Smith – Assessment'.
de a message for the marker if you'd like.
t: Select files to add a file and browse for the file on your computer. Please note your assessment documents must be uploaded in word version. POF format will only be accepted for editable PDF's that for assessment and/or additional documentation uploads requested in the assessment.
at step 4 for all the files you need to upload.
post
lup the page and select 'Submit Assignment' the green button to submit your work:
introduction to the property industry v4 october 2020 pdf 👲 assessment introduction to the property industry v5 june 2021 docx

WHERE TO GO FOR HELP?

If you are having difficulty with the assessment activities, REIT staff will attempt to assist either by explaining assessment processes and objectives or arranging for an assessor to contact you.

Tutoring

Tutoring is available for all students; this may take place over email, telephone, zoom, in person, or whatever method is convenient for trainers and students. Please be aware there is a fee associated with tutoring, this is detailed in the REIT Fees and refunds policy.

PROGRESS

The distance learning version of the course is entirely self-paced, and that it is the candidate's responsibility to ensure that all course requirements are completed within the four-month time frame. The Zoom version of this course must be completed within three months from the date of the first session.

Learners are responsible for their own learning; it is the learners responsibility to complete the course within the required timeframe.

The REIT does not monitor and provide warnings to learner's when their enrolment is about to expire.



COURSE COST & REFUNDS?

Please see the REIT Website for course fees https://reit.com.au/Training/Property-Representatives-Course-First-step-to-the-industry

Please also see the Fees & Refunds Policy for the refund policy https://reit.com.au/Portals/24/resources/info/Fees-refunds-Policy.pdf

HOW TO ENROL?

Visit the REIT website to enrol into the Property Representatives Course https://reit.com.au/Training/Property-Representatives-Course-First-step-to-the-industry

WHO WILL BE DELIVERING AND ASSESSING THE TRAINING?

Qualified trainers and assessors are drawn from the industry, with current industry skills and knowledge.



REIT CLOSING STATEMENT

The Real Estate Institute of Tasmania is responsible for complying with all components of the Vocational Education and Training (VET) Quality Framework and the issuance of the AQF certification documentation. Please refer to the Code of Practice for more details and for information on REIT's complaints and appeals process.

Should any changes occur to the agreed services provided by the REIT, we will advise you as soon as practible by email.

The REIT strives to set a new benchmark for quality systems and procedures. If you have identified an opportunity for improvement please contact us on (03) 6223-4769 so that we can address the problem.

Students are encourged to provide feedback at the end of each training session, at the completion of a unit completed online and at the completion of the qualification. Participating in these surveys will assist the REIT to improve our services.

At all times REIT is here to assist learners in achieving competence, and we encourage you to make contact with any of the REIT Training team as you work your way through your course if we can assist in any way.

We hope you enjoy your training experience with the REIT.